### POWER YOUR FUTURE

# AD710





710kVA / 568kW **POWERED** by Doosan

# DIESEL GENERATING SET 400/230 V - 50 Hz

	MODEL		AD710
Power Pf. 0.8	Standby	kVA	710
		kW	568
	Prime	kVA	640
		kW	512

Standby : Continuous running at variable load for duration of an emergency. No overload is permitted on these ratings. In accordance with ISO 3046. Prime : Continuous running at variable load for unlimited periods with 10% overload available for 1 hour in any 12 hour period. In accordance with ISO 8528,ISO 3046.

✓ High quality, reliable and complete power unit

- ✓ Compact design
- ✓ Easy start and maintenance possibility
- ✓ Every generating set is subject to a comprehensive test program which includes full load testing, checking and provision of all control and safety shut down functions testing
- ✓ Fully engineered with a wide range of options and accessories: Canopy, sound proof canopy and on-road trailer





Manufacturer reserves the right to make changes in model, technical specifications, color, equipment and accessories without prior notice.

### POWER YOUR FUTURE

## ENGINE

DOOSAN					
Model		DP180LB			
Engine Power Output	kWm	612			
at rated rpm	HP	820			
Aspiration and Cooling	-	Turbocharged intercooled			
Total Displacement	Litre	18.273			
No. of Cylinders and Build		10-Cyliner ,V-type			
Engine Speed	rpm	1500			
Bore and Stroke	mmxmm	128x142			
Compression Ratio		15:1			
Governor		Electronic control			
Fuel Consumption at full load	L/hr	136.4			
Fuel Tank Capacity	Litre	Open: 850/Canopy:850			
Oil Capacity	Litre	34			
Coolant Capacity	Litre	91			
Radiator Cooling Air	m³/min	700			
Air Intake – Engine	m³/min	36			
Exhaust Gas Flow	m³/min	118			

✓ Heavy duty DOOSAN diesel engine

✓ Four stroke, water cooled, Turbocharged intercooled

✓ Direct injection fuel system

✓ Electronic Governor system

- ✓ 12/24 V D.C. starter and charge alternator
- ✓ Replaceable fuel filter, oil filter and dry element air filter
- ✓ Cooling radiator and fan

✓ Starter battery (with lead acid) including Rack and Cables

- ✓ Flexible fuel connection hoses and manual oil sump drain valve
- ✓ Industrial capacity exhaust silencer and steel bellows
- ✓ Jacket water heater(at automatic models)
- ✓ Operation manuals and circuit diagram documents

# **ALTERNATOR**

Design	Brushless single bearing, revolving field
Stator	2/3 pitch
Rotor	Single bearing, flexible disc
Insulation System	Class H
Standard Temperature Rise	125 - 163°C Continuous
Exciter Type	Self Excited
Phase Rotation	A (U), B (V), C (W)
Alternator Cooling	Direct drive centrifugal blower fan
AC Waveform Total Harmonic Distortion	No load < 1.5%. Non distorting balanced linear load < 5%
Telephone Influence Factor (TIF)	<50 per NEMA MG1-22.43
Telephone Harmonic Factor (THF)	<2%

✓ Brushless, single bearing system, flexible disc, 4 poles

✓ Insulation class H

✓ Standard degree of protection IP21 (\*IP22/IP23 is available.)

✓ Self-exciting and self-regulating

- ✓ Impregnation with tropicalised epoxy varnish
- ✓ Solid state Automatic Voltage Regulator

✓ Stator winding with 2/3 pitch for improved harmonics

### POWER YOUR FUTURE

### **CONTROL SYSTEM**

Control supervision and protection panel is mounted on the genset base frame. The control panel is equipped as follows:

### 1. Auto Mains Failure Control Panel

- Panel equipments:
- ✓ Control with AMF module
- ✓ Static battery charger
- ✓ Emergency stop push button

### a) Generating set control module DSE 7320 features:

- The module is used to monitor a mains supply and starts and stops a standby generating set
- ✓ Micro-processor based design
- ✓ Automatic control of mains and generator contactors
- ✓ Monitors engine performance and AC power output
- ✓ LED alarm indication
- ✓ Front panel configuration of timers and alarm trip points
- ✓ Easy push button control STOP/RESET - MANUAL -TEST- AUTO - MUTE ALARM - START

#### b) Metering via LED display:

- Generator Volts (L-L / L-N)
- ✓ Engine oil pressure (PSI-Bar)
- ✓ Generator Ampere (L1,L2,L3)
- ✓ Engine temperature (° C&° F)
- ✓ Generator Frequency (Hz)
- ✓ Plant battery volts
- ✓ Engine hours run ✓ Mains Volts (Ph-Ph/Ph-N)
- ✓ Generator kVA, kWh
- ✓ Generator kW as % of rated kW setting
- ✓ Generator Cos ( $\sigma$ )

#### Low and High Battery Volt. ✓ Start and Stop Failure

- ✓ Charge fail
- ✓ Over Current

c) Alarms:

- ✓ Under / Over Generator Voltage
- ✓ Low Oil Pressure
- ✓ Emergency stop
- ✓ High engine temperature

Over and Under Speed

- ✓ kW overload
- ✓ Unbalanced load
- ✓ Independent earth fault trip

#### d) LED indications

- Four configurable LED's like:
- ✓ Mains available
- ✓ Generator available
- ✓ Mains on load
- ✓ Generator on load

### 2. Power Outlet Terminal Board Mounted on the Genset Base Frame

# **OPTIONAL EQUIPMENTS**

#### **Diesel Engine**

✓Oil heater

#### Alternator

- 3/4 Pole Output Circuit Breaker
- ✓ Anti-condensation Heater

### Panel

- ✓ Charge ammeter
- ✓ Transfer Switch 3Pole
- ✓ Transfer Switch 4 Pole
- ✓ Earth Fault ,single set

#### Accessories

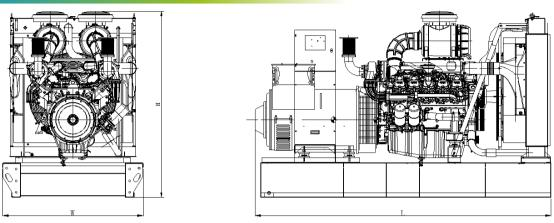
- ✓ Bulk fuel tank
- ✓ Automatic filling system
- ✓ Fuel-water separator filter
- ✓ Low fuel level alarm
- ✓ Residential silencer
- ✓ Enclosure or sound proof canopy
- ✓ Trailer
- ✓ Manual oil drain pump
- ✓ Tool kit for maintenance



### S POWER

### POWER YOUR FUTURE

### **CHASSIS**

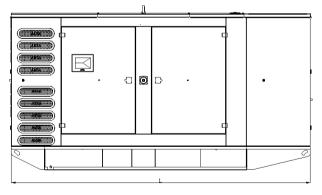


- $\checkmark$  The complete gen-set is mounted as whole on a heavy-duty fabricated, steel base frame
- ✓ Anti-vibration pads are fixed between the engine/ alternator feet and the base frame
- ✓ Base frame design incorporates an integral fuel tank (Up to 750 kVA)
- The generating set can be lifted or carefully pushed / pulled by the base frame
- Dial type fuel gauge and drain plug on the fuel tank  $\checkmark$
- ✓ Forklift pockets within base frame (up to 500kVA)

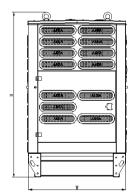
## DIMENSIONS

OPEN TYPE						
DIMENSIONS (LxWxH)	mm	3268*1550*2048				
DRY WEIGHT	kg	3700				
	5					
		ATED TYPE				
		ATED TYPE 4813*1606*2620				

## CANOPY



- All canopy parts are designed with modular principles
- Without welding assembly ✓
- Doors on each side
- All metal canopy parts are painted by electrostatic ✓ polyester powder paint



- Exhaust silencer is protected against environment influences ✓
- Thermally insulated engine exhaust system ✓
- Emergency stop push button is installed outside of the canopy
- ✓ Easy lifting and moving
- √ Easy maintenance and operation

**Aksa Power Generation** Ruzgarlibahce Mahallesi - Özalp Cikmazi No:10 34805 Kavacik Beykoz - Istanbul / Turkey Tel:+90 212 444 46 30 E-mail: aksa@aksapowergen.com www.aksapowergen.com Aksa Power Generation is a member of KAZANCI HOLDING WWW.aksa.com.tr