AD93





91kVA / 73kW POWERED by Doosan

DIESEL GENERATING SET 400/230 V - 50 Hz

MODEL			AD93
Power Pf. 0.8	Standby	kVA	91
		kW	73
	Prime	kVA	82
		kW	66

Standby : Continuous running at variable load for duration of an emergency. No overload is permitted on these ratings. In accordance with ISO 3046. Prime : Continuous running at variable load for unlimited periods with 10% overload available for 1 hour in any 12 hour period. In accordance with ISO 8528,ISO 3046.

✓ High quality, reliable and complete power unit

- ✓ Compact design
- ✓ Easy start and maintenance possibility
- ✓ Every generating set is subject to a comprehensive test program which includes full load testing, checking and provision of all control and safety shut down functions testing
- ✓ Fully engineered with a wide range of options and accessories: Canopy, sound proof canopy and on-road trailer





Manufacturer reserves the right to make changes in model, technical specifications, color, equipment and accessories without prior notice.

ENGINE

DOOSAN					
Model		D1146			
Engine Power Output	kWm	85			
at rated rpm	HP	114			
Aspiration and Cooling		Natural			
Total Displacement	Litre	8.071			
No. of Cylinders and Build		6-Cyliner ,in-line			
Engine Speed	rpm	1500			
Bore and Stroke	mmxmm	111 x 139			
Compression Ratio		17.5 : 1			
Governor		Mechanical			
Fuel Consumption at full load	L/hr	20.6			
Fuel Tank Capacity	Litre	Open: 340/Canopy: 340			
Oil Capacity	Litre	15.5			
Coolant Capacity	Litre	34			
Radiator Cooling Air	m³/min	200			
Air Intake – Engine	m³/min	10.58			
Exhaust Gas Flow	m³/min	18.8			

✓ Heavy duty DOOSAN diesel engine

✓ Four stroke, water cooled, Natural

✓ Direct injection fuel system

- ✓ Mechanical Governor system
- ✓ 12/24 V D.C. starter and charge alternator
- $\checkmark\,$ Replaceable fuel filter, oil filter and dry element air filter
- ✓ Cooling radiator and fan
- ✓ Starter battery (with lead acid) including Rack and Cables
- ✓ Flexible fuel connection hoses and manual oil sump drain valve
- ✓ Industrial capacity exhaust silencer and steel bellows
- ✓ Jacket water heater(at automatic models)
- ✓ Operation manuals and circuit diagram documents

ALTERNATOR

Design	Brushless single bearing, revolving field
Stator	2/3 pitch
Rotor	Single bearing, flexible disc
Insulation System	Class H
Standard Temperature Rise	125 - 163°C Continuous
Exciter Type	Self Excited
Phase Rotation	A (U), B (V), C (W)
Alternator Cooling	Direct drive centrifugal blower fan
AC Waveform Total Harmonic Distortion	No load < 1.5%. Non distorting balanced linear load < 5%
Telephone Influence Factor (TIF)	<50 per NEMA MG1-22.43
Telephone Harmonic Factor (THF)	<2%

✓ Brushless, single bearing system, flexible disc, 4 poles

✓ Insulation class H

✓ Standard degree of protection IP21 (*IP22/IP23 is available.)

✓ Self-exciting and self-regulating

- ✓ Impregnation with tropicalised epoxy varnish
- ✓ Solid state Automatic Voltage Regulator

✓ Stator winding with 2/3 pitch for improved harmonics

CONTROL SYSTEM

Control supervision and protection panel is mounted on the genset base frame. The control panel is equipped as follows:

Generator kVA

Generator kW

Generator Cos (σ)

1. Auto Mains Failure Control Panel

- Panel equipments:
- ✓ Control with AMF module
- ✓ Static battery charger
- Emergency stop push button

a) Generating set control module DSE6120 features:

- The module is used to monitor main supply and starts and stops of a standby generating set
- ✓ Micro-processor based design
- Automatic control of main and generator contactors
- Monitors engine performance and AC power output LED
- alarm indication
- ✓ Front panel configuration of timers and alarm trip points
- ✓ 4 configurable analogue/digital inputs, 8 configurable digital inputs
- ✓ 6 configurable DC outputs
- Easy push button control

STOP/RESET - MANUAL - AUTO - TEST – START

b) Metering via LCD display:

- Generator Volts (L-L / L-N)
- ✓ Engine oil pressure (PSI-Bar)
- ✓ Generator Ampere (L1,L2,L3)
- ✓ Engine temperature (° C&° F)
- ✓ Generator Frequency (Hz)
 ✓ Plant battery volts
- Plant battery volts
- Engine hours run
 Maine Valte (Dh. Dh (D)
- ✓ Mains Volts (Ph-Ph/Ph-N)



DSE 6120

c) Alarms:

- ✓ Over and Under Speed
- ✓ Low and High Battery Volt.
- ✓ Start and Stop Failure
- ✓ Charge fail
- ✓ Over Current
- ✓ Under / Over Generator Voltage
- ✓ Low Oil Pressure
- ✓ Emergency stop
- ✓ High engine temperature

d) LED indications

- ✓ Mains available
- ✓ Generator available
- ✓ Mains on load
- ✓ Generator on load

2. Power Outlet Terminal Board Mounted on the Gen-set Base Frame

OPTIONAL EQUIPMENTS

Diesel Engine

✓Oil heater

Alternator

- ✓ 3/4 Pole Output Circuit Breaker
- ✓ Anti-condensation Heater

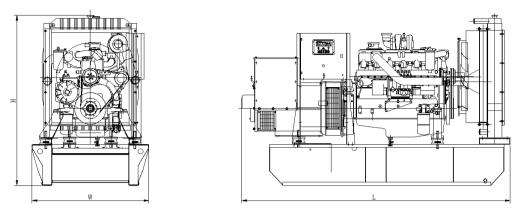
Panel

- ✓ Charge ammeter
- ✓ Transfer Switch 3Pole
- ✓ Transfer Switch 4 Pole
- ✓ Earth Fault ,single set

Accessories

- ✓ Bulk fuel tank
- ✓ Automatic filling system
- ✓ Fuel-water separator filter
- ✓ Low fuel level alarm
- ✓ Residential silencer
- ✓ Enclosure or sound proof canopy
- ✓ Trailer
- ✓ Manual oil drain pump
- ✓ Tool kit for maintenance

CHASSIS

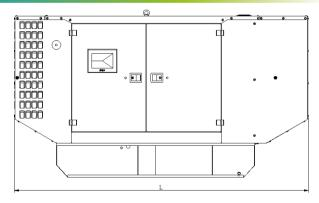


- The complete gen-set is mounted as whole on a heavy-duty fabricated, steel base frame \checkmark
- Anti-vibration pads are fixed between the engine/ alternator feet and the base frame \checkmark
- \checkmark
- Base frame design incorporates an integral fuel tank (Up to 1000 kVA) The generating set can be lifted or carefully pushed / pulled by the base frame
- Dial type fuel gauge and drain plug on the fuel tank \checkmark
- ✓ Forklift pockets within base frame (up to 500kVA)

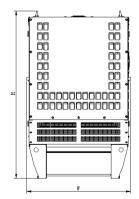
DIMENSIONS

OPEN TYPE							
DIMENSIONS (LxWxH)	mm	2300x1080x1719					
DRY WEIGHT	kg	1455					
DIMENSIONS (LxWxH)	mm	3417×1136×2022					
DRY WEIGHT	kg	1950					

CANOPY



- All canopy parts are designed with modular principles
- Without welding assembly ✓
- Doors on each side
- All metal canopy parts are painted by electrostatic ✓ polyester powder paint



- Exhaust silencer is protected against environment influences ✓
- Thermally insulated engine exhaust system ✓
- Emergency stop push button is installed outside of the canopy
- ✓ Easy lifting and moving
- √ Easy maintenance and operation

Aksa Power Generation Ruzgarlibahce Mahallesi - Özalp Cikmazi No:10 34805 Kavacik Beykoz - Istanbul / Turkey Tel:+90 212 444 46 30 E-mail: aksa@aksapowergen.com www.aksapowergen.com Aksa Power Generation is a member of a KAZANCI HOLDING WWW.aksa.com.tr