

APD-ULJ150



AKSA Power Generation has been producing industrial generator sets with an innovative compact design and excellence in quality for over 30 years. AKSA has been providing reliable power through three main production plants and over 15 branch offices worldwide.

General Characteristics

Model Name APD-ULJ150

Engine Make John Deere

Engine Model 6068HF285

Alternator Make Stamford

Control Panel Make & Model DSE 7320

Frequency & Speed 60Hz, 1800rpm

Enclosure Make & Model AKSA AUL 51/52



Genset Rating

Engine	Alternator	Voltage	Standby Power	Power Factor	Standby Current
	UCI274F (Wnd-311)	480 / 277V	150kW	0.8	226A
0000115007	UCI274F (Wnd-06)	240 / 120V, 1ph	150kW	1	625A
6068HF285	UCI274F (Wnd-311)	208 / 120V	150kW	0.8	625A
	UCI274E (Wnd-17)	600 / 347V	150kW	0.8	180A

*EPA – Certified for Emergency Stationary Applications

Stand-by Power (Maximum): Power available at variable load in the event of main power network failure. No over load is permitted. Prime Power: Power available at variable load in lieu of a main power network. Overload of 10% is permitted for 1 hour in every 12 hours of operation. The above ratings represent the engine performance capabilities to conditions specified in accordance with ISO 8528/5 & ISO3046.

Derating may be required for conditions outside of the test conditions.

Codes & Standards

The Generator set is designed and manufactured in a facility certified to ISO9001 standards.

The Generator set is designed and manufactured in a facility certified to ISO14001:2015 standards.

AKSA Power Generation provides **single source responsibility** for the generator set & accessories.

The generator set, with its components, are **prototype tested** and **production tested** according to the UL test program.

The generator set meets **NFPA70**, **99**, **110**, **37** Level 1 when equipped with the necessary accessories and installed per NFPA standards.





















Engine Data		Electric System	
Manufacturer	John Deere	System Voltage	12V
Model	6068HF285	Min Voltage at ECU during crank	6V
Displacement & Cylinders	6.8 L / 6 Cylinders	Battery Qty, Rating	1 x 80Ah
Engine Type	In-line, 4 Cycle	Cooker Cooker	
Engine Speed	1800rpm	Cooling System	
Engine Prime Power w/Fan	161kW	Radiator Cooling System Type	Closed Circuit
Engine Standby Power w/Fan	177kW	Radiator Ambient Temp	> 50 °C
Aspiration	Turbocharged	Coolant Capacity, Engine Only	13 quart
Compression Ratio	19.0:1	Max Top Tank Temp	230 °F
Bore / Stroke	106 mm / 127 mm	Thermostat, Start – Fully Open	180–203 °F
Governor type	Electronic	Exhaust System	
Engine crankcase vent system	Open	Exhaust Temperature	981°F
Fan Power	9.8kW	Max Allowable Exhaust	7.5 kPa
BMEP, Standby Power	1726 kPa	Restriction	1150 63/
Friction Power	17kW	Exhaust Gas Flow	1158 ft ³ /min
Designed / Calibrated to Meet	EPA Tier 3	Air Intake System	
Fuel System		Engine Air Flow	448 ft ³ /min
ECU Description	L16 Controller	Max Intake Air Restriction (Clean Element)	3.75 kPa
Max Fuel Inlet Temp.	176 °F	Air Filter Type	Dry Paper Element
Total Fuel Flow	201 lb/hr	Lubrication System	
Fuel Consumption		Oil Pressure at Rated Speed	300 kPa
Standby Power (100%)	11.80 gal/h	Oil Pressure at low idle	105 kPa
Standby Power (75%)	9.38 gal/h	Max Oil Carryover in Blow-by	0.002 lb/hr
Standby Power (50%)	6.88 gal/h	Max Crankcase Pressure	0.5 kPa
Standby Power (25%)	3.42 gal/h		







		ъ.
А	lternator	Data

Stamford Manufacturer BS EN 60034 Standards Control System **PMG** A.V.R. MX341 Voltage Regulation \pm 1 % Class H **Insulation System** Protection IP23 Rated Power Factor 0.8 **Stator Winding Double Layer Concentric** Two Thirds Winding Pitch Winding Leads 12 THF < 2 % **Telephone Interference** Waveform Distortion No Load < 1.5 %

Battery Charger & Electrical System Data

2250 rev/min

Manufacturer	ComAp
Model	InteliCharger
Input Voltage	85V ~ 264V AC
Output Voltage / Current	13.8V Float / 4A pk

Jacket Water Heater Data

Maximum Over speed

Manufacturer	Hotstart
Model	TPS151GT10-000
Input Voltage	120V
Power	1500W

Controller Data

Manufacturer DSE

Model 7320 MK II

Controller Features & Benefits

Microprocessor controlled, UL & NFPA110 Compatible
License free PC Software (Non-proprietary Software)
IP65 rating offers increased resistance to water ingress
Modules can be integrated to building management systems
Real time clock provides accurate event log
Four line back-lit LCD text display
Five key menu navigation, two wire start/stop at Auto mode
Front panel editing with PIN protection
Support up to three remote display modules
Configurable timers and alarms
Multiple date and timer scheduler
Integral PLC editor
'Protections disabled' feature
Load switching (load shedding and dummy load outputs)

Protection Instruments

Fully configurable via DSE Configuration Suite PC Software

SCADA monitoring via DSE Configuration Suite PC Software

✓	Gen. Voltage – under / over	✓	Gen. Voltage (L-L/L-N)
✓	Gen. Freq. – under / over	✓	Gen. Frequency
✓	Engine Speed – under / over	✓	Engine speed
✓	Engine Oil Pressure – low	✓	Oil Pressure
✓	Engine Temp – low / high	✓	Water Temperature
✓	Battery Voltage – low / high	✓	Battery Voltage
✓	Weak Battery	✓	Run Time
✓	Fail to Start / Stop	✓	Phase Sequence
✓	Charge Alternator Fail	✓	Power monitoring (kWh/kVAh/kVArh)
✓	Over Current & Load	✓	Power
	(kW/kVAr)		(kWh/kVAh/kVArh)
✓	Unbalanced Load	✓	Power Factor
✓	Independent Earth Fault	✓	Generator Current
✓	Reverse Power	✓	Generator Load (%)
✓	Loss of Speed Signal	✓	Earth Current





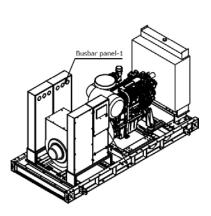
Enclosure Features

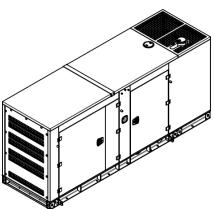
- ✓ Heavy Duty Steel / Aluminum Structure
- ✓ E-Stop on Enclosure
- ✓ Control Panel Eliminated from Engine Vibrations
- ✓ Standard Sound Attenuation Foam
- ✓ Plastic Covered Corrosion Resistant Locks & Hinges

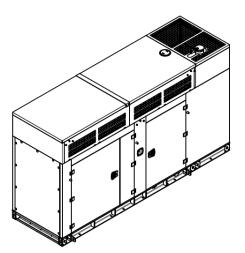
Enclosure Features

- \checkmark Internally Mounted Exhaust System with Rain Cap
- ✓ Coolant Fill Cap
- ✓ Removable Base Frame Lifting Hooks
- ✓ Oil & Coolant Drain Ports
- ✓ Easy Access for Maintenance

Open Skid Gen		Level 1 Enclosure		Level 2 Enclosure	
Length	115.7 in	Length	146 in	Length	146 in
Width w/o lift hooks	43.3 in	Width w/o lift hooks	45.8 in	Width w/o lift hooks	45.8 in
Height	53.5 in	Height	66.4 in	Height	82.2 in
Dry Weight	3985 lb	Dry Weight	5505 lb	Dry Weight	5880 lb
		Sound Pressure @ 7 meters	70 dB(A)	Sound Pressure @ 7 meters	67 dB(A)







Fuel Tank - UL142 Listed Base Design

Size	24hr (275gal)	48hr (500gal)	72hr (850gal)
Dimensions (L/W/H) (in)	160 / 43.3 / 16.5	160 / 43.3 / 28	198 / 43 / 36
Weight (lb)	1530	2050	2780

APD-ULJ150



Standard Features & Accessories

- ✓ UL2200 Certification
- ✓ Heavy Duty Steel Base Frame
- ✓ PMG w/MX341 AVR
- ✓ Engine Jacket Water Heater
- ✓ Battery and Battery Rack
- ✓ Battery Charger
- ✓ Anti Vibration Pads between Engine/Alternator & Base Frame
- ✓ Critical Grade Silencer Inside Enclosure
- ✓ Residential Grade Silencer Set for Open Skid Sets
- ✓ Exhaust outlet rain cap and radiator fill cap
- ✓ Sound Absorb Foam Material for Enclosure
- ✓ Emergency Stop Button
- ✓ Oil Drain Valve
- ✓ Coolant Drain Valve
- ✓ Jacket Water Heater Isolation Valves
- ✓ Flex Fuel Lines
- ✓ Air Filter Restriction Gauge
- ✓ Engine Manifold Cover
- ✓ Turbocharger Cover
- ✓ Protection Covers for Rotating Parts
- ✓ Exhaust Insulation Cover
- ✓ Enclosure DC Light
- ✓ Operations Manual
- ✓ 24 Months / 2000 hours Limited Standby Warranty

AKSA POWER GENERATION USA LLC

371 Exchange Street, West Monroe, Louisiana, 71292

Tel: 318.855.8377 Fax: 318.855.8381 E-mail: sales@aksausa.com

AKSA Power Generation USA is a member of



KAZANCI HOLDÍNG

Optional Accessories

- ☐ Main Line CB (3 / 4 Poles 80% / 100% rated)
- Upsize Alternator
- ☐ Voltage Regulation ±0.5% w/MX321 AVR
- Anti-condensation Heater
- ☐ Sub Base Fuel Tank (UL142 / UL2085)
- ☐ Fuel Level Display & Alarm on Controller
- Low / High Fuel Alarms
- ☐ Fuel Water Separator Filter
- □ Auto Fuel Fill Control System
- ☐ Oil Temperature Display on Controller
- ☐ Manual Speed Adjust Rheostat
- ☐ Manual Voltage Adjust Rheostat
- ☐ Remote Annunciator Panel
- ☐ Remote Control & Monitoring Panel
- □ Advanced SMS Messaging
- ☐ Control Panel Heater
- Battery Disconnect Switch
- Battery Heater
- ☐ Battery Charger 10/20 Amp
- ☐ Shunt Trip / Aux Contacts
- ☐ Spring Anti-vibration Isolators
- □ Automatic Transfer Panel (ATS)
- ☐ 5 Years / 2000 hours Limited Comprehensive Warranty

DISTRIBUTED B	Ĭ																																																																																						į						Ì											l	ı	ļ				•					Ì	l	ļ					l										ļ	ļ	ļ			į	į							Ì	
---------------	---	--	--	--	--	--	--	--	--	--	--	--	--	--	--	--	--	--	--	--	--	--	--	--	--	--	--	--	--	--	--	--	--	--	--	--	--	--	--	--	--	--	--	--	--	--	--	--	--	--	--	--	--	--	--	--	--	--	--	--	--	--	--	--	--	--	--	--	--	--	--	--	--	--	--	--	--	--	--	--	--	--	--	--	--	--	---	--	--	--	--	--	---	--	--	--	--	--	--	--	--	--	--	---	---	---	--	--	--	---	--	--	--	--	---	---	---	--	--	--	--	---	--	--	--	--	--	--	--	--	--	---	---	---	--	--	---	---	--	--	--	--	--	--	---	--